



WWW.LALIGHTING.COM 626-454-8300



5_1/16"

SPECIFICATIONS

FEATURES

- Surface / suspension mounted LED luminaire with diffuser
- 0-10V dimming driver standard (other dimming types available)
- · Controls and sensors available
- Wireless control options (Lutron, EnOcean, ZigBee, etc.)
- Supports California Title 24 compliance
- Suitable for damp locations
- Additional lumen packages and color temperatures available
- Full customization available upon request

CONSTRUCTION

- 22 ga. cold rolled steel housing
- End plates fastened to housing by rivets to assure rigidity
- · Chain mount coupling available
- 45-degree mounting bracket available
- Canopy suspension system available

OPTICAL

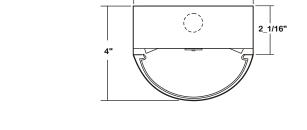
· Frosted white acrylic lens

FLECTRICAL

- · High efficiency drivers coupled with long-life LEDs
- Service life greater than 50,000 hours (L70)
- Universal voltage 120V through 277V (347V / 480V available)
- · Emergency battery pack available

FINISH

- · Baked white polyester finish
- Minimum reflectance 86%
- End plates baked white powder coated finish / painted after fabrication
- · Custom colors available



♦ 11/16" STEM MTG. K.O.

CUSTOM COLORS

BLK - Matte Black

CS - Camaro Silver

BZ - Statuary Bronze

Variety of RAL colors & Axalta/DuPont colors available upon request.

CERTIFICATIONS







ORDERING INFORMATION

DIMENSIONS

3/16" MTG. HOLE

5_1/16"

EXAMPLE: STW200-4-4L-BPL-1DRDM-UNV-1/840

→ 7/8" K.O.

46_1/4"

 \oplus

38" O/C

39 1/2" O/C

⊕ 2" K.O.

• V-HOOK

-6_7/8"

Ф

SERIES	LED LUMEN PACKAGE	NOMINAL LENGTH	ELECTRICAL	DRIVER	VOLTAGE	# OF LED ROW	CRI / CCT
STW200		4L			UNV	1	
STW200 Strip Wraparound LED Luminaire	2 Nom. 2000 Lumens 4 Nom. 4000 Lumens 6 Nom. 6000 Lumens 8 Nom. 8000 Lumens "Additional Lumen Packages Available	4L 4'	BPL Emergency Battery Pack MS Motion Sensor SDxx Step Dimming Control *Leave Blank if Not Specified Additional Motion Sensor Options Additional Electrical Options	1DRDM 0-10V One Dimming Driver Additional Driver Options	UNV 120V-277V *Additional Voltages Available	1 One LED Row	835 80+CRI / 3500K Color Temp. 840 80+CRI / 4000K Color Temp. 850 80+CRI / 5000K Color Temp. *Additional Color Temp. Available



Los Angeles Lighting Mfg. Co.

SYSTEM DATA

NOMINAL SIZE	LED LUMEN PACKAGE	CRI / CCT	DELIVERED LUMENS	SYSTEM WATTS	LUMINAIRE EFFICACY	FLUORESCENT EQUIVAL.ENT	IES FILES
4'	2000 lm	840	1646 lm	16.6 W	99.2 lm/W	1-F32T8	*
	4000 lm	840	3116 lm	34.7 W	89.8 lm/W	2-F32T8, 1-F54T5HO	*
	6000 lm	930	4592 lm	67.1 W	68.4 lm/W	3-F32T8	*
	8000 lm	840	6241 lm	68.6 W	90.1 lm/W	4-F32T8, 2-F54T5HO	*

System data above is based on 120V input voltage.

Actual performance may differ as a result of end-user environment and application.

This fixture has been tested and listed in accordance with UL Standards. L.A. Lighting certifies that it will operate safely when installed properly, and within an ambient temperature range from -20°C to 40°C.

Additional lumen packages and color temperatures available.

ACCESSORIES

- 4" Leg Height V-Hook
- Two (2) per fixture



CMC-XXW200

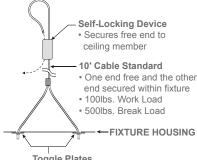
- · Chain mount coupling with Lift-Up tabs for installation of V-Hooks when chain mounted
- · Baked white enamel finish

*CMC is not suitable for 4' fixture with Battery Pack



YTCS10

• Y-Toggle-End / Cable Suspension System

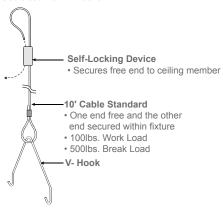


Toggle Plates

 Toggle plates through 3/8" passing-holes and anchored in the fixture housing

V4CS10

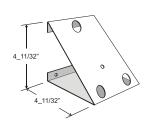
- V-Hook / Cable Suspension System
- · Cable set with V4 hooks




45MB

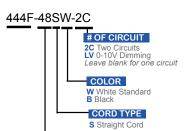
- 45-Degree Mounting Bracket
- Designed for mounting lighting fixtures at 45° angle
- · Ideal for wall or ceiling mount applications
- 18 ga. electro galvanized steel
- · Baked white powder coated finish

Note: Must drill own holes for 45-Degree Mounting Bracket.





- Feed-In Canopy with Straight Cord
- Includes Power Cord
- · Cable Length 48" and 96"
- Max. Weight 196 lbs. Per Set



CABLE LENGTH **48"** and **96"** Standard (Other Lengths As Specified)