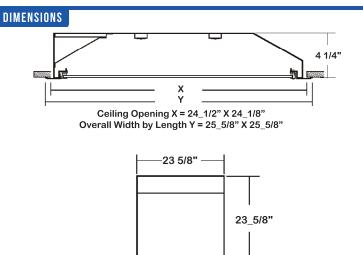




626-454-8300

RECESSED MOUNTED WET LOCATION LED LUMINAIRE





APPLICATIONS

• Wet Location, Covered Ceiling, Commercial

FEATURES

- · Wet location (UL listed with sprinkler test)
- 0-10V dimming driver standard (See DRIVER OPTIONS for other dimming types)
- Supports California Title 24 compliance

OPTIONS

- Full customization available upon request
- · Additional lumen packages and color temperatures available
- Wireless control options available (See SENSOR OPTIONS for wireless controls)
- Variety of lenses available (See OPTICAL OPTIONS for lenses)
- Emergency battery pack available (See BATTERY PACK OPTIONS for battery pack options)
- Antimicrobial finished housing and door frame available
- · Tamper proof screws available
- Hanger yokes available (See ACCESSORIES for details)
- Tunable white available (2700K-6500K)

SPECIFICATIONS

CONSTRUCTION

- · 22 ga. electro-galvanized steel welded housing
- · All parts fitted and sealed, no unused holes or knockouts
- 20 ga. electro-galvanized steel door frame secured by full length piano hinge and 2 captive screws
- Door frame and lens sealed with closed cell neoprene gasket
- 18 ga. trim flange

FINISH

Baked white powder coated finish / welded and painted after fabrication / minimum reflectance 90%

• Inverted clear prismatic acrylic lens (nominal 0.125) standard

ELECTRICAL

- · High efficiency drivers coupled with long-life LEDs
- Service life greater than 50,000 hours (L70)
- Universal voltage 120V through 277V (347V / 480V available)
- Power Factor (PF) ≥ 0.9
- Total Harmonic Distortion (THD) ≤ 20%

• UL USA and Canada listed / suitable for wet locations / UL listed with sprinkler test

· 5-year limited warranty



Los Angeles Lighting Mfg. Co.

Contact Us T: 626-454-8300 F: 626-454-8399 www.lalighting.com

10141 Olney Street El Monte, CA 91731 Made in the USA



Due to continued product improvements and enhancements, Los Angeles Lighting Manufacturing Company reserves the right to alter specifications, dimensions, data, and/or materials without notice Please visit our website to view the most current information





ORDERING INFORMATION EXAMPLE: FWL320-8-2L-FSW-PA2-BPL1.5-DRDM-UNV-2/840

SERIES	LED LUMEN PACKAGE	EFFICACY	NOMINAL LENGTH	FINISH	DOOR FRAME	OPTICAL	MECHANICAL	ELECTRICAL	DRIVER	VOLTAGE	# OF LED ROW	CRI / CCT
FWL320			2L		FSW				DRDM	UNV	2	
FWL320 Trim Flange Wet Location LED Luminaire	2 Nom. 2000 Lumens 3 Nom. 3000 Lumens 4 Nom. 4000 Lumens 6 Nom. 6000 Lumens 8 Nom. 8000 Lumens *Additional Lumen Packages Available	(Blank) Standard HE High Efficacy (Only 2000 / 3000 / 4000 / 6000 lumens Systems)	2L 2' x 2'	AMF Antimicrobial Finished Housing and Door Frame *Leave Blank if Not Specified	FSW Flat Steel White Enamel Door Frame See DOOR FRAME for Options	PA2 Clear Prismatic Acrylic 0.125 Nominal DRP8 High Impact Clear Prismatic Acrylic 0.187 Nominal FPA2 Frosted Prismatic Acrylic 0.125 Nominal See OPTICAL OPTIONS for Options	TP Tamper Proof Screws (Hex Socket with Post) *Leave Blank if Not Specified Additional Mechanical Options	BPL1.5 Emergency Battery Pack, Nom. 1500 Im See BATTERY PACK OPTIONS for Options WLC(LEDRU) EnOcean Wireless Control See SENSOR OPTIONS for Options *Leave Blank if Not Specified Additional Electrical Options	DRDM 0-10V Dimming Driver See DRIVER OPTIONS for Options	UNV 120V-277V See DRIVER OPTIONS for Options	2 Two LED Rows	830 80+CRI / 3000K Color Temp. 835 80+CRI / 3500K Color Temp. 840 80+CRI / 4000K Color Temp. 850 80+CRI / 5000K Color Temp. ************************************

SYSTEM DATA

THESE ARE THE MOST POPULAR LUMEN PACKAGES. PLEASE CONSULT FACTORY FOR ADDITIONAL SYSTEM DATA.

LED LUMEN PACKAGE	NORMAL AMBIENT TEMPERATURE PRODUCT CODE	DELIVERED LUMENS	SYSTEM WATTS	LUMINAIRE EFFICACY	AMBIENT TEMP.	FLUORESCENT / HID / CFL EQUIVALENT	IES FILES
2000 Lumens (Nominal)	FWL320-2-2L-FSW-PA2-DRDM-UNV-2/840	1632	12.5	130.9 lm/W	-20°C / 35°C (-4°F / 95°F	1x F24T5HO 2x F17T8	*
3000 Lumens (Nominal)	FWL320-3-2L-FSW-PA2-DRDM-UNV-2/840	2581	20.2	127.5 lm/W	-20°C / 35°C (-4°F / 95°F	3x F17T8	*
4000 Lumens (Nominal)	FWL320-4-2L-FSW-PA2-DRDM-UNV-2/840	3204	25.5	125.5 lm/W	-20°C / 35°C (-4°F / 95°F	2x F24T5HO 4x F17T8	*
6000 Lumens (Nominal)	FWL320-6-2L-FSW-PA2-DRDM-UNV-2/840	4730	39.1	121.1 lm/W	-20°C / 35°C (-4°F / 95°F	3x F24T5HO 6x F17T8	*
8000 Lumens (Nominal)	FWL320-8-2L-FSW-PA2-DRDM-UNV-2/840	6211	53.1	117.1 lm/W	-20°C / 35°C (-4°F / 95°F	2x F54T5HO 4x F24T5HO	*

LED LUMEN PACKAGE	NORMAL AMBIENT TEMPERATURE (HIGH EFFICACY) PRODUCT CODE	DELIVERED LUMENS	SYSTEM WATTS	LUMINAIRE EFFICACY	AMBIENT TEMP.	FLUORESCENT / HID / CFL EQUIVALENT	IES FILES
2000 Lumens (Nominal)	FWL320-2HE-2L-FSW-PA2-DRDM-UNV-2/840	1659	12.4	134.3 lm/W	-20°C / 35°C (-4°F / 95°F	1x F24T5HO 2x F17T8	*
3000 Lumens (Nominal)	FWL320-3HE-2L-FSW-PA2-DRDM-UNV-2/840	2304	17.3	133.2 lm/W	-20°C / 35°C (-4°F / 95°F	3x F17T8	*
4000 Lumens (Nominal)	FWL320-4HE-2L-FSW-PA2-DRDM-UNV-2/840	3265	24.9	130.9 lm/W	-20°C / 35°C (-4°F / 95°F	2x F24T5HO 4x F17T8	*
6000 Lumens (Nominal)	FWL320-6HE-2L-FSW-PA2-DRDM-UNV-2/840	4847	37.8	128.4 lm/W	-20°C / 35°C (-4°F / 95°F	3x F24T5HO 6x F17T8	*

NOTE:

System data as of 4/24/25 (K-Boards). Luminaire efficiency: 76.6% Subject to change without notice.

System data is based on 120V input voltage. Actual performance may differ as a result of end-user environment and application. This fixture has been tested and listed in accordance with UL Standards. L.A. Lighting certifies that it will operate safely when installed properly, and within an ambient temperature range noted in the system data table.

Additional lumen packages and color temperatures available.



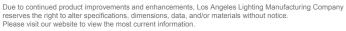
Los Angeles Lighting Mfg. Co.

Contact Us T: 626-454-8300 F: 626-454-8399 www.lalighting.com

10141 Olney Street El Monte, CA 91731 Made in the USA









SENSOR OPTIONS



CONTROLS AND SENSORS

WLC(LEDRU) - EnOcean® LED Relay Zone Controller

- · Supports a single LED fixture or multiple daisy chained LED fixtures
- Module installed inside lighting fixture

ESRPU-W-EO - EnOcean® Rocker Switch - Single - Surface Mount

- · Wireless single rocker switch with mounting plate
- · No batteries needed

EDRPU-W-EO - EnOcean® Rocker Switch - Double - Surface Mount

- · Wireless double rocker switch with mounting plate
- · No batteries needed

S3054-N300 - EnOcean® Navigan NWC 300U - Commissioning Tool

- Navigan Wireless Commissioner is used to configure EnOcean controllers & sensors
- It can be used to define link tables, change parameters/settings, and to edit & store projects
- Configuration settings can be saved and cloned to enable quick configuration
- Connectivity is through the NWC 300U USB Stick

EOSWU-W-EO - EnOcean® Occupancy Sensor - Wall Mount

- · Wireless wall mounted occupancy sensor
- Solar powered no batteries needed (coin battery operated in low light conditions)
- PIR motion sensor with both wide angle (50') and long range (100') options
- Mounting height: 6-8 feet

EOSCU-W-EO - EnOcean® Occupancy Sensor – Ceiling Mount

- Wireless ceiling mounted occupancy sensor
- Solar powered no batteries needed (coin battery operated in low light conditions)
- PIR motion sensor with 360 degree viewing angle lens (34' diameter)
- Mounting height: 7-10 feet

ELLSU-W-EO - EnOcean® Light Level Sensor – Ceiling Mount

- Light Level sensor that measures and reports the level of available natural light
- Solar powered no batteries needed (coin battery operated in low light conditions)
- Enables implementation of daylight harvesting control systems
- · Mounting position: At the ceiling, close to ambient light source

DRIVER OPTIONS

PLEASE CONSULT FACTORY TO SEE IF YOUR SELECTED DRIVER OPTION WORKS WITH THIS FIXTURE.

DRDM - UNV * Normal Stock Item **VOLTAGE** 120V 120 Volt 277V 277 Volt UNV* Universal 120-277 Volt 347V 347 Volt 480V 480 Volt DRIVER TYPE **DRDM*** 0-10V Dimming Driver DRDM1 0-10V Dimming Driver, 1% Dimming **DRDM2C** 2-Channel 0-10V Dimming Driver (for Color Tunable White)

DR2W 2-Wire Phase Dimming Driver

DRDA Digital Addressable DALI Dimming Driver

DRDA2C Digital Addressable DALI Type8 2-Channel Driver (for Color Tunable White)

DRDA2.0 Digital Addressable DALI 2.0 Dimming Driver

DRDA2.02C Digital Addressable DALI 2.0 Type8 2-Channel Driver (for Color Tunable White)

DRSD Step Dimming Driver

DR(LTEA2W) Lutron® 2-Wire 1% Dimming Driver (120V Forward Phase only)

DR(LDE1) Lutron® EcoSystem 1% Soft-On, Fade-to-Black™ Dimming Driver

DR(LDE5) Lutron® EcoSystem 5% Dimming Driver

DR(PEQ0) Lutron® EcoSystem 0.1% Soft-On, Fade-to-Black Dimming Driver

DR(PSQ0) Lutron® T-Series Digital 1% Dimming 2-Channel Driver (for Color Tunable White)

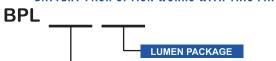
OF DRIVERS SPECIFIED

(Blank) Not Specified

Number of Drivers Specified per Lighting Fixture

BATTERY PACK OPTIONS

PLEASE CONSULT FACTORY TO SEE IF YOUR SELECTED BATTERY PACK OPTION WORKS WITH THIS FIXTURE.



0.7 Nominal 750 Lumens

1.5 Nominal 1500 Lumens

3.0 Nominal 3000 Lumens

*Additional lumen packages available

(Blank) Normal Ambient Temp. / Standard Operation

C Cold Environment (-20°C)

F With Flex for Remote Mounting

SL Slim Casing

ST Self Test / Diagnostic

*Additional options available





Contact Us T: 626-454-8300 F: 626-454-8399 www.lalighting.com 10141 Olney Street El Monte, CA 91731 Made in the USA





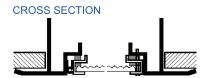


OPTICAL OPTIONS

STANDARD LENSES FOR FWL320

PA2	Clear Prismatic Acrylic, Nom. 0.125 OA Thickness, Female Prisms 3/16 Square Base				
DRP8	High Impact Clear Prismatic Acrylic, Nom. 0.187 OA Thickness, Female Prisms 3/16 Square Base				
FPA2	Frosted Prismatic Acrylic, Nom. 0.125 OA Thickness				

DOOR FRAME



FEATURES

- Full Length Piano Hinge
- Inverted Lens
- Two 10-24 Captive Machine Screws
- · Sealed with Closed Cell Neoprene Gasket



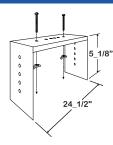
ACCESSORIES

HS-24_1/2

- Hanger Yokes
- Compatible with all types of recessed flanged fixtures
- 1/4 20 x 3" machine screws locate into knockout on back of fixture housing
- Two (2) per fixture

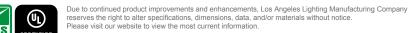
Note: Must drill own holes. Caulking compound should be used to seal the holes.













Revised: 07/11/19