SURFACE MOUNTED PARABOLIC LUMINAIRE

LIGHTING

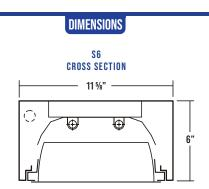


PA310 1X4

® SURFACE MOUNT PARABOLIC LUMINAIRE

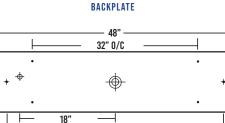
SURFACE MOUNT

11 %"



TEL: 626-454-8300

2 lamp rows shown. 1 and 2 rows also available.



-∲- %" OFFSET K.O. • 3/8" K.O. + 11/16" STEM MTG. K.O. 2" K.O.

42" O/C

S6 LOUVER CONFIGURATION (1 LOUVER ROW, 6 CELLS)



SPECIFICATIONS

CONSTRUCTION

- 20 gauge cold-rolled steel housing
- Semi-specular, low iridescent aluminum louvers
- · Louvers secured to housing with T-hinges and latches

FINISH

8"

0/C

- · Baked white powder coated finish
- Painted after fabrication
- Minimum reflectance 90%

OPTICAL

· Nominal 3" deep aluminum parabolic louvers

LISTING

• UL USA and Canada Listed. Compatible with UL Fire-Rated Ceiling Assemblies.

WARRANTY

· 5-Year limited warranty standard. 10-Year limited warranty also available

APPLICATIONS

· Classrooms, Offices, Retail

JOB TYPE

DATE

WWW.LALIGHTING.COM

FEATURES

· Parabolic luminaire for surface mounts

OPTIONS CONTACT CUSTOMER SERVICE FOR ADDITIONAL OPTIONS

- · Emergency battery packs
- Sensors and controls
- White louvers
- · Customization available upon request



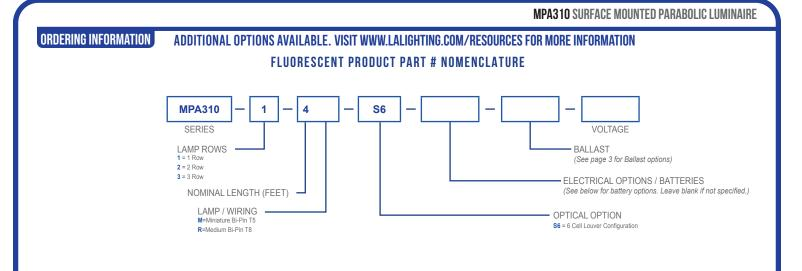
Los Angeles Lighting Mfg. Co. Contact Us T: 626-454-8300 F: 626-454-8399 10141 Olney Street El Monte, CA 91731 Made in the USA w.lalighting.com



Due to continued product improvements and enhancements, Los Angeles Lighting Manufacturing Company reserves the right to alter specifications, dimensions, data, and/or materials without notice Please visit our website to view the most current information. Revised: 08/14/23 © 2023 LOS ANGELES LIGHTING MANUFACTURING CO. ALL RIGHTS RESERVED.



BAA Com



BATTERY PACK OPTIONS

FLUORESCENT EMERGENCY BATTERY PACKS (Minimum 90-minute operation) **BATTERY PACK REFERENCE CHART**

To determine the suffix used when ordering (either BP1, BP5, or BP5B), first find your lamp type, length, and number of lamps required in emergency mode, then select your desired lumen output.

			Emergency Output	
Lamp Type	Length	# Of Lamps in EM Mode	500lm	1400lm
F28T5	4ft	1		BP5
F54T5HO (49W)	4ft	1		BP5
F54T5HO	4ft	1		BP5
F54T5HO	4ft	2		BP5B
F32T8 (25W)	4ft	1	BP1	BP5
F32T8 (28W)	4ft	1	BP1	BP5
F32T8 (28W)	4ft	2		BP5B
F32T8 (30W)	4ft	1	BP1	BP5
F32T8	4ft	1	BP1	BP5
F32T8	4ft	2		BP5B

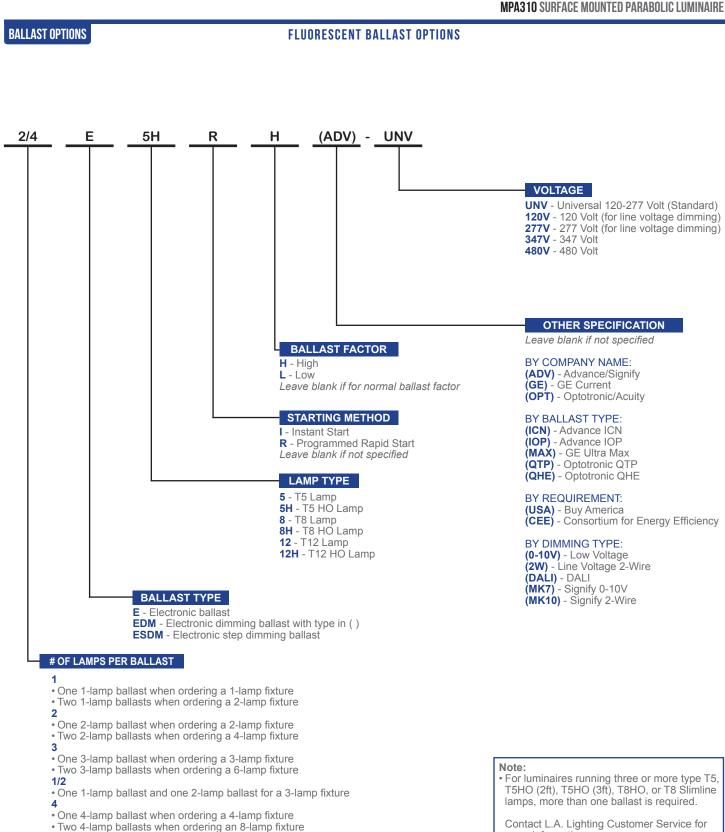






Due to continued product improvements and enhancements, Los Angeles Lighting Manufacturing Company reserves the right to alter specifications, dimensions, data, and/or materials without notice. Please visit our website to view the most current information. © 2023 LOS ANGELES LIGHTING MANUFACTURING CO. ALL RIGHTS RESERVED. Revised: 08/14/23





Contact L.A. Lighting Customer Service for more information.



2/4





• One 2-lamp ballast and one 4-lamp ballast for a 6-lamp fixture

Due to continued product improvements and enhancements, Los Angeles Lighting Manufacturing Company reserves the right to alter specifications, dimensions, data, and/or materials without notice Please visit our website to view the most current information. © 2023 LOS ANGELES LIGHTING MANUFACTURING CO. ALL RIGHTS RESERVED. Revised: 08/14/23

MADE IN THE USA **BAA Compliant**