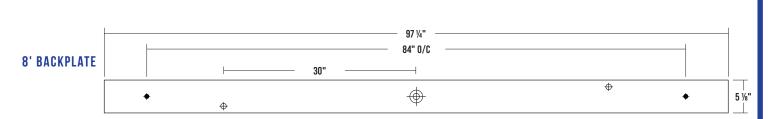
KAPAROUND LUMINAIRE	JOB TYPE DATE				
CEILING/SUSPENSION MOUNTED	DIMENSIONS				
	<u> </u>				
	2 ¼"				



4' BACKPLATE

48 %" 42" 0/C

_

 \oplus

18"

SPECIFICATIONS

CONSTRUCTION

• 22 gauge cold-rolled steel welded housing

FINISH

- Painted after fabrication
- Baked white powder coated finish
- Minimum reflectance 90%

OPTICAL

- High-impact clear prismatic acrylic lens (minimum thickness 0.125")
- Lens and end cap secured to housing by spring-loaded scissor clips

ELECTRICAL

- High-efficiency drivers coupled with long-life LEDs
- Service life tested at 50,000 hours (L70)
- Universal voltage 120V~277V (347V/480V available)
- Power Factor (PF) ≥ 0.9
- Total Harmonic Distortion (THD) ≤ 20%

LISTING • UL USA and Canada listed / suitable for damp locations

WARRANTY

• 5-Year limited warranty standard. 10-Year limited warranty also available

APPLICATIONS

CROSS SECTION

Φ

· Commercial, Classrooms, Offices, Corridors, Public Areas

FEATURES

- 0-10V dimming driver standard
- Supports California Title 24 compliance

OPTIONS

- Wet Location
- Sensors and controls
- Neoprene gasket
- Cord & plug
- Emergency battery pack
- Tunable white (2700K 6500K)
- Customization available upon request







Due to continued product improvements and enhancements, Los Angeles Lighting Manufacturing Company reserves the right to alter specifications, dimensions, data, and/or materials without notice. Please visit our website to view the most current information. MADE IN THE USA BAA Compliant

5 1/8"

•

© 2023 LOS ANGELES LIGHTING MANUFACTURING CO. ALL RIGHTS RESERVED.

Revised: 09/27/23 B

ORDERING INFORMATION ADDITIONAL OPTIONS AVAILABLE. VISIT WWW.LALIGHTING.COM/RESOURCES FOR MORE INFORMATION

SERIES	NOMINAL LED LUMENS	NOMINAL LENGTH	OPTICAL	MECHANICAL	ELECTRICAL	DRIVER	VOLTAGE	# OF LED ROWS	CRI / CCT
WCP100						DRDM	UNV	1	
WCP100 • 5" Wide High- Impact Square Wraparound Luminaire	2 - 2000lm 4 - 4000lm	4L • 4'	Clear • Ele	• WL • Wet Location • Electro-	BPL1.5 • 1500 Im emergency	• 0-10V Dimming	UNV • 120V-277V	1 • One LED Row	827 • 80+ CRI / 2700K
	4 - 4000im 8L * 8'	Prismatic Acrylic Lens. Min. thickness 0.125" GSI • No Gi	Electro- Galvanized Steel Housing Steel Housing SkN Neoprene Gasket *Leave blank if not specified	battery pack MSH • Microwave Motion Sensor- On/Off MSHSD • Microwave Motion Sensor- High/Low WLC(LEDRU) • EnOcean Zone Controller *Leave blank if not specified	Driver	120V • 120 Volt 277V • 277 Volt 347V • 347 Volt 480V • 480 Volt		835 • 80+ CRI / 3500K 840 • 80+ CRI / 4000K 850 • 80+ CRI / 5000K 865 • 80+ CRI / 6500K 8TW • 80+ CRI Tunable White 2700K-6500K 90 CRI also available.	
			Standard options for WCP100 shown above. For additional options, including lumen packages, controls, lenses, switches, finishes, and more, visit www.lalighting.com/resources or contact customer service.						Contact customer service for additional CRI/CCT packages.

SENSORS AND CONTROLS

High Frequency (Microwave) Motion Sensors

Detects movement through low materials, including polycarbonate, acrylic and glass diffusers.

MSH - Microwave Motion Sensor - On/Off

• Turns luminaire on/off in response to motion

MSHSD - Microwave Motion Sensor – High/Low

• Increases/decreases illumination in response to motion

EnOcean[®] Zone Controller

WLC(LEDRU) - LED Relay Zone Controller

Pre-installed inside luminaire

· Can support a single luminaire or multiple daisy-chained luminaires



Los Angeles Lighting Mfg. Co. Contact Us T: 626-454-8300 F: 626-454-8399 www.lalighting.com



CERTIFIED

Due to continued product improvements and enhancements, Los Angeles Lighting Manufacturing Company reserves the right to alter specifications, dimensions, data, and/or materials without notice. Please visit our website to view the most current information.



© 2023 LOS ANGELES LIGHTING MANUFACTURING CO. ALL RIGHTS RESERVED.

WCP100 LED 5" WIDE HIGH-IMPACT SQUARE WRAPAROUND LUMINAIRE

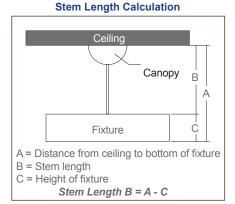
MOUNTING HARDWARE

STEM (Specify Length)

- 3/8" IPS, nominal OD 5/8"
- Threaded 1" each end
- 2 lock nuts provided per stem
 Standard lengths: 6", 12", 18", 24", 30", 36", 48"
- · Baked white enamel finish

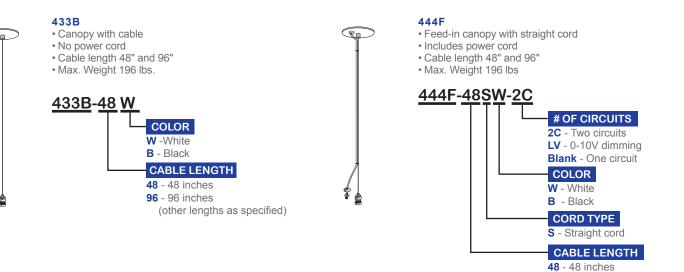
Other lengths & finishes are available as specified





CANOPY / CABLE SUSPENSION SYSTEM

- · Self-locking, one-step adjustable suspension device with canopies
- Provides full 360° rotation



96 - 96 inches (other lengths as specified)



Contact Us T: 626-454-8300 F: 626-454-8399 10141 Olney Street El Monte, CA 91731 Made in the USA www.lalighting.com





Due to continued product improvements and enhancements, Los Angeles Lighting Manufacturing Company reserves the right to alter specifications, dimensions, data, and/or materials without notice Please visit our website to view the most current information.

MADE IN THE USA **BAA** Compliant

© 2023 LOS ANGELES LIGHTING MANUFACTURING CO. ALL RIGHTS RESERVED.

Revised: 09/27/23

SYSTEM DATA

ADDITIONAL LUMEN PACKAGES AVAILABLE. CONTACT CUSTOMER SERVICE FOR MORE INFORMATION

4' - LED LUMEN PACKAGE	NORMAL AMBIENT TEMPERATURE PRODUCT CODE	DELIVERED LUMENS	SYSTEM WATTS	LUMINAIRE EFFICACY	AMBIENT TEMP.	FLUORESCENT EQUIVALENT	IES FILES
2000 Lumens (Nominal)	WCP100-2-4L-DRP3-DRDM-UNV-1/840	1865	13.4	139.0 lm/W	-20°C / 35°C (-4°F / 95°F)	1-F32T8	*
4000 Lumens (Nominal)	WCP100-4-4L-DRP3-DRDM-UNV-1/840	3662	26.7	137.1 lm/W	-20°C / 35°C (-4°F / 95°F)	2-F32T8 1-F54T5HO	*

8' - LED LUME	I NORMAL AMBIENT TEMPERATURE	DELIVERED	SYSTEM	LUMINAIRE	AMBIENT	FLUORESCENT	IES FILES
PACKAGE	PRODUCT CODE	LUMENS	WATTS	EFFICACY	TEMP.	EQUIVALENT	
4000 Lumen (Nominal)	WCP100-4-8L-DRP3-DRDM-UNV-1/840	3832	33.1	116.7 lm/W	-20°C / 35°C (-4°F / 95°F)	3-F32T8	*

NOTE: System data as of 9/8/23. Subject to change without notice.

System data is based on 120V input voltage. Actual performance may differ as a result of end-user environment and application. This fixture has been tested and listed in accordance with UL Standards. L.A. Lighting certifies that it will operate safely when installed properly, and within an ambient temperature range noted in the system data table.

Additional lumen packages and color temperatures available.



Los Angeles Lighting Mfg. Co. Contact Us T: 626-454-8309 F: 626-454-8399 www.lalighting.com





Due to continued product improvements and enhancements, Los Angeles Lighting Manufacturing Company reserves the right to alter specifications, dimensions, data, and/or materials without notice. Please visit our website to view the most current information.