

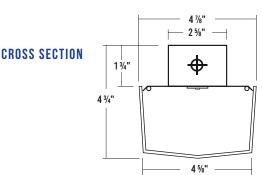


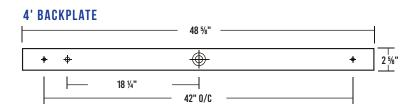
JOB	
TYPE	
DATE	

CEILING/SUSPENSION MOUNTED

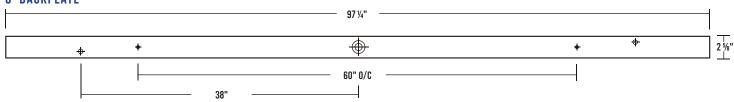


DIMENSIONS





8' BACKPLATE



+ 11/16" STEM MTG. K.O.

→ 7/8" K.O.

→ 2" K.O.

SPECIFICATIONS

CONSTRUCTION

22 gauge cold-rolled steel welded housing

- Painted after fabrication
- · Baked white powder-coated finish
- Minimum reflectance 90%

- High-impact clear prismatic acrylic lens (minimum thickness 0.125")
- Lens secured by spring-loaded barrel latches

- High-efficiency drivers coupled with long-life LEDs
- Service life greater than 50,000 hours (L70)
- Universal voltage 120V through 277V (347V / 480V available)
- · Emergency battery pack available

LISTING

• UL USA and Canada listed / suitable for damp locations

• 5-Year limited warranty standard. 10-Year limited warranty also available

APPLICATIONS

· Commercial, Classrooms, Offices, Corridors, Public Areas

FEATURES

- Surface / pendant mounted LED luminaire
- 0-10V dimming driver standard (other dimming types available)
- · Controls and sensors available
- · Wireless control options
- · Supports California Title 24 compliance
- · Suitable for damp locations
- Additional lumen packages and color temperatures available

OPTIONS

- Controls
- · Cord & plug
- · Emergency battery pack
- · Customization available upon request



Los Angeles Lighting Mfg. Co.

Contact Us T: 626-454-8300 F: 626-454-8399 10141 Olney Street El Monte, CA 91731 Made in the USA





Due to continued product improvements and enhancements, Los Angeles Lighting Manufacturing Company reserves the right to alter specifications, dimensions, data, and/or materials without notice. Please visit our website to view the most current information.





ORDERING INFORMATION

ADDITIONAL OPTIONS AVAILABLE. VISIT WWW.LALIGHTING.COM/RESOURCES FOR MORE INFORMATION

EXAMPLE: WHO100-2-4L-DRP3-BPL1.5-DRDM-UNV-1/840								
SERIES	NOMINAL LED LUMENS	NOMINAL LENGTH	OPTICAL	ELECTRICAL	DRIVER	VOLTAGE	# OF LED ROWS	CRI / CCT
WHO100					DRDM	UNV	1	
WHO100 • High Impact Wraparound LED Luminaire	2 - 2000lm 4 - 4000lm 4 - 4000lm 8 - 8000lm Standard options in Jenses, switches	4L • 4' 8L • 8'	DRP3 High-Impact Clear Prismatic Acrylic Lens. Min. thickness 0.125"	BPL1.5 • 1500 Im emergency battery pack MSH • Microwave Motion Sensor-On/Off MSHSD • Microwave Motion Sensor-High/Low WLC(LEDRU) • EnOcean Zone Controller *Leave blank if not specified	DRDM • 0-10V Dimming Driver	unv • 120V - 277V	• One LED Row	827 • 80+ CRI / 2700K 835 • 80+ CRI / 3500K 840 • 80+ CRI / 4000K 850 • 80+ CRI / 5000K 865 • 80+ CRI / 6500K 8TW • 80+ CRI Tunable White 2700K-6500K 90 CRI also available. Contact customer service for additional CRI/CCT packages.

SENSORS AND CONTROLS

High Frequency (Microwave) Motion Sensors

Detects movement through low density materials, including polycarbonate, acrylic and glass diffusers.

MSH - Microwave Motion Sensor - On/Off

• Turns luminaire on/off in response to motion

MSHSD - Microwave Motion Sensor - High/Low

Increases/decreases illumination in response to motion

Zone Controller

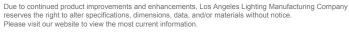
WLC(LEDRU) - LED Relay Zone Controller

- Pre-installed inside luminaire
- Can support a single luminaire or multiple daisy-chained luminaires

Los Angeles Lighting Mfg. Co. Contact Us T: 626-454-8300 F: 626-454-8399 10141 Olney Street El Monte, CA 91731 Made in the USA /w.lalighting.com











MOUNTING HARDWARE

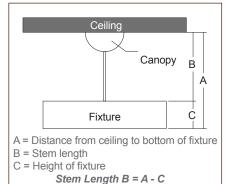
STEM (Specify Length)

- 3/8" IPS, nominal OD 5/8"
- Threaded 1" each end
- 2 lock nuts provided per stem
- Standard lengths: 6", 12", 18", 24", 30", 36", 48"
- · Baked white enamel finish

Other lengths & finishes are available as specified




Stem Length Calculation



CANOPY / CABLE SUSPENSION SYSTEM

- Self-locking, one-step adjustable suspension device with canopies
- Provides full 360° rotation

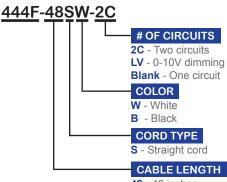
433B





444F

- · Feed-in canopy with straight cord
- · Includes power cord
- · Cable length 48" and 96"
- Max. Weight 196 lbs



48 - 48 inches

96 - 96 inches

(other lengths as specified)







MADE IN THE USA

SYSTEM DATA

ADDITIONAL LUMEN PACKAGES AVAILABLE. CONTACT CUSTOMER SERVICE FOR MORE INFORMATION

4' - LED LUMEN PACKAGE	NORMAL AMBIENT TEMPERATURE PRODUCT CODE	DELIVERED LUMENS	SYSTEM WATTS	LUMINAIRE EFFICACY	AMBIENT TEMP.	FLUORESCENT EQUIVALENT	IES FILES
2000 Lumens (Nominal)	WHO100-2-4L-DRP3-DRDM-UNV-1/840	1865	13.4	139.0 lm/W	-20°C / 35°C (-4°F / 95°F)	1-F32T8	*
4000 Lumens (Nominal)	WHO100-4-4L-DRP3-DRDM-UNV-1/840	3662	26.7	137.1 lm/W	-20°C / 35°C (-4°F / 95°F)	1-F54T5HO, 2-F32T8	*

8' - LED LUMEN PACKAGE	NORMAL AMBIENT TEMPERATURE PRODUCT CODE	DELIVERED LUMENS	SYSTEM WATTS	LUMINAIRE EFFICACY	AMBIENT TEMP.	FLUORESCENT EQUIVALENT	IES FILES
4000 Lumens (Nominal)	WHO100-4-8L-DRP3-DRDM-UNV-1/840	3863	33.1	116.7 lm/W	-20°C / 35°C (-4°F / 95°F)	2-F32T8	LA-T2619
8000 Lumens (Nominal)	WHO100-8-8L-DRP3-DRDM-UNV-1/840	-	-	- Im/W	-20°C / 35°C (-4°F / 95°F)	-	-

NOTE:

System data as of 9/8/23. Subject to change without notice.

System data is based on 120V input voltage. Actual performance may differ as a result of end-user environment and application. This fixture has been tested and listed in accordance with UL Standards. L.A. Lighting certifies that it will operate safely when installed properly, and within an ambient temperature range noted in the system data table.

Additional lumen packages and color temperatures available.



Los Angeles Lighting Mfg. Co. Contact Us T: 626-454-8300 F: 626-454-8399 www.lalighting.com 10141 Olney Street El Monte, CA 91731 Made in the USA





